

outperform

TD Power Systems Ltd IPO note - "SUBSCRIBE"

24th August, 2011

Issue at a Glance

Issue Summary	
Industry	Power Equipment
Total Issue of Shares	8697318
QIB Investors (no of shares)	4348659
Non -Institutional Investors (no of shares)	1304598
Retail Investors (no of shares)	3044061
Issue opens on	August 24 th , 2011
Issue closes on	August 26 th , 2011
Price Band (Rs.)	256-261
Lot size (No. of shares) and multiple	25
Face Value (Rs)	10
Issue Size (Rs in Cr.)	227.00

TD Power Systems IPO Grading:

CARE has assigned an IPO Grade 4 to TD Power Systems IPO. This means as per CARE, company has 'Above Average Fundamentals'. CARE assigns IPO grading on a scale of 5 to 1, with Grade 5 indicating strong fundamentals and Grade 1 indicating poor fundamentals.

Objectives of the Issue:

- 1. Finance the expansion of the manufacturing plant in Dabaspet (Bangalore Karnataka).
- 2. Construct a project office in Bangalore city
- 3. Repayment of debt
- 4. Fund working capital requirements of the Company
- 5. Fund company's general corporate purposes



outperform

Utilization of Net Proceeds

Sr. No	Expenditure Items	Total
		(Rs. Millions)
1	Finance the expansion of manufacturing plant in Dabaspet & construct project office	1027.36
2	Construction of a project office in Bangalore city	289.09
3	Repayment of debt	328.07
4	Funding working capital requirements	400
5	General Corporate Purposes	(.)

Source: RHP

Shareholding Pattern:

Shareholding Pattern	(Pre Issue) %	(Post Issue) %
Promoter & Promoters Group	89.45	65.60
Non Promoter	-	7.70
Others	10.55	26.70
TOTAL	100	100



outperform

About TD Power Systems Ltd

Incorporated in 1999, Bangalore based TD Power Systems Ltd is one of the leading manufacturers of AC Generators with output capacity in the range of 1 MW to 52 MW for prime movers such as steam turbines, gas turbines, hydro turbines, wind turbines, diesel and gas engines. Along with AC Generators Company also executes Turbine Generator ("TG") island projects for steam turbine power plants with output capacity up to 52 MW using a Japanese turbine combined with their generator. Company is ISO 9001-2008 certified.

Company's customer base includes cement, steel, paper, chemical, metals, sugar co-generation, bio-mass power plants, hydro-electric power plants and Independent Power Plants ("IPPs") companies. Some of their customers include Shree Cements Limited, Vasavadatta Cements, Nava Bharat Ventures Limited, Chettinad Cement Corporation Limited and Balrampur Chini Mills Limited.

TDPSL has manufactured a total of 1,538 generators with an aggregate output capacity of 12,657 MW of which 233 generators have been supplied to customer across 34 countries.

DF Power Systems Private Ltd, a subsidiary company of TD Power Systems is in the business of Engineering, Procurement and Construction (EPC) of the boiler-turbine generator (BTG) island and the balance of plant (BOP) portion of steam turbine power plants with outputs from 52 MW up to 150 MW. Company also has entered into a Product Development Cooperation and Manufacturing Agreement with Voith Hydro Holding GmbH & Co.KG ("Voith Hydro") for jointly developing electric generators. From the inception and as of June 30, 2011 DF power Systems Private Limited has completed a total of 2 BTG island projects with an aggregate output capacity of 111.50 MW.



ORDER BOOK as on 30th June 2011.

Order Book in terms of manufacturing business means the value and quantity of generators to be executed based on customer orders and in relation to Power Project Business means the value of the projects to be executed based on customer orders.

Particulars	Value (Rs. in million)	%
Manufacturing		
Domestic	2,351.73	21.48
Export*	1,443.84	13.19
Motors-Export	11.01	0.10
Projects Business		
Domestic	876.38	8.01
Export	955.02	8.72
EPC Business		
India	5,308.90	48.50
Total	10,946.88	100.00

Order Book (in terms of numbers):

Manufacturing Business:

Business Category	FY 08	FY 09	FY 10	FY 11
New orders	21	26	22	11
Repeat orders	209	219	259	328
Total	230	245	281	339

Source: RHP

Power Project business

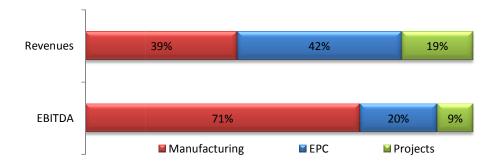
Business Category	FY 08	FY 09	FY 10	FY 11
New orders	24	27	19	16
Repeat orders	23	24	13	4
Tota1	47	51	32	20

Source: RHP



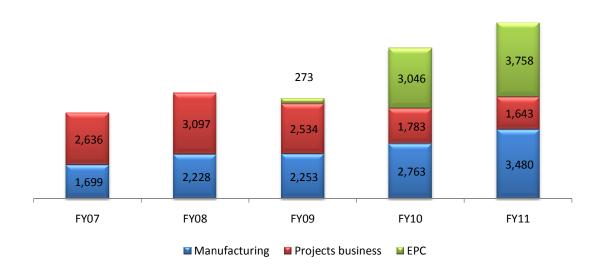
outperform

Business segments (FY11)



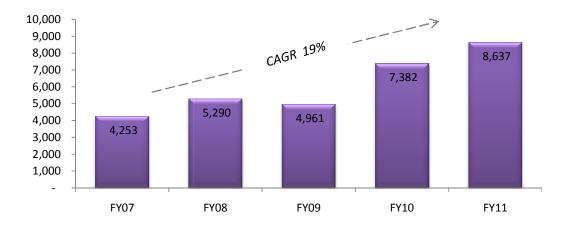
Segmental Revenues:

(Rs. Mn)

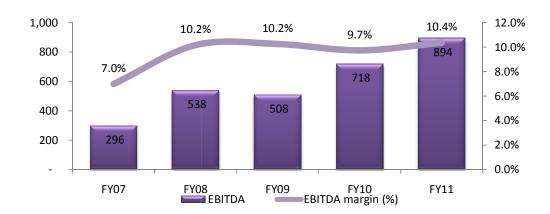




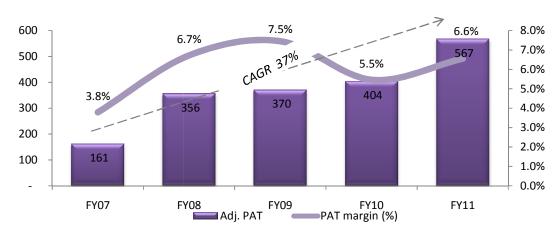
Strong Growth in Revenues:



With Robust EBITDA Margins:



Strong Growth in PAT:





outperform

Strengths:

> Leading manufacturer of AC Generators with a diversified product portfolio

TD Power Systems has a diverse product range which includes, steam turbine generators, horizontal hydro generators, vertical hydro generators, diesel engine generators, wind turbine generators, gas engine generators, gas turbine generators, high voltage motors and generators for Geo Thermal and Solar thermal applications.

> Technology ownership, relationships and in-house design expertise

We have a well established track record of successfully absorbing new technologies for manufacturing Generators, it has entered into arrangements with international power equipment manufacturers such as Siemens Aktiengesellschaft ("Siemens AG") and Sieme Motori SrL ("Sieme Motori") which gives TD Power Systems access to the latest know-how, design and technology to manufacture AC Generators.

Project Execution Capabilities for Power Project Business

From the inception of TD Power Systems and its Subsidiary until June 30, 2011 it has completed a total of 94 projects with an aggregate output capacity of 1910.50 MW which includes projects executed in India, Uganda, Kenya, Zambia and Philippines.

> Customer centric approach with the ability to customize

TD Power Systems customer centric approach has enabled it to understand and respond to the requirements of its customers. Company's ability to provide customized solutions enables it to expand and innovate its product and project portfolio in line with current and future requirements of its customers.

> State of the art manufacturing facilities and cost efficient production

TD Power Systems two manufacturing units are spread over 931,305.60 sq. ft. of industrial land are equipped with advanced machines and tools and are ISO 9001:2008 compliant.



outperform

Strategy:

Enhancing Product Portfolio

The company proposes to continue to expand its product portfolio by upgrading and introducing new products. It is exploring opportunities to expand its manufacturing capabilities to produce generators up to 300MW.

> Strengthen its Geographical Presence

The company plans to further expand its geographical coverage by selling its products to global OEMs manufacturing prime movers located in developed countries such as Japan, Germany, Austria, Italy, etc. In the past, it has focused on emerging markets such as Middle East, Africa and South East Asia, as a part of its strategy and it intends to continue its focus on these markets in the future.

Constant Focus on Technology, Operational Efficiency and Cost Competitiveness

The company intends to continue to devote significant resources to upgrade its technological capabilities to provide value added engineering services.

Risks:

- ➤ Company derives a significant portion of net sales from a limited number of customers. A significant reduction in the net sales it receive from, one or more of these customers, may adversely affect the business.
- Company's manufacturing business and Power Project Business have along gestation period and require substantial capital outlay before they realize any benefits or returns on investments.
- Fluctuations in the price, dependence on third party transportation services, availability and quality of raw materials could cause delay and increase costs.
- A slowdown in economic growth in India could lead to loss in customer demand, cancellation of existing orders which may also cause our business to suffer.



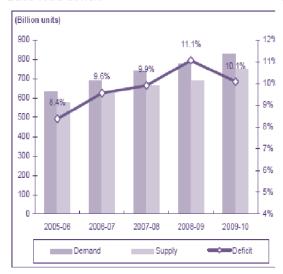
outperform

Industry Overview:

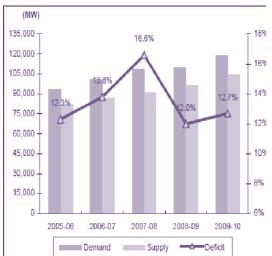
The Indian power sector has undergone a variety of reforms intended to encourage private sector participation since the early 1990s. The Government had launched an ambitious mission of "Power for all by 2012" in 2005. This necessitated significant capacity additions, especially towards expanding the regional transmission network and inter-regional capacity to transmit power. Therefore, the Government announced capacity additions of around 78,700MW under the Eleventh Plan. But in view of the progress of the projects, this target has been revised downwards to about 62,000MW inthe mid-term appraisal of Eleventh Plan. In the captive power segment, the Government expects about 12,000 MW capacity power plants to be added during the Eleventh Plan period. Besides meeting the demand of the industry, this would also help supply surplus power to the grid.

Over the last 5 years, power demand has grown at a CAGR of 7.1 per cent while supply has grown by only 6.6 per cent resulting in the Base Load Deficit widening from 8.4 per cent in 2005-06 to 10.1 per cent in 2009-10. During the same period, movement in Peak Load Deficit has been very uneven, with the deficit rising from 12.3 per cent in 2005-06 to 16.6 per cent in 2007-08, before declining again to 12.7 per cent in 2009-10.

Base load deficit



Peak load deficit





outperform

Financials: Profit & Loss A/C:

(Rs. Cr)

Particulars	FY 09	FY 10	FY 11
Net Sales	496.07	738.22	863.73
Other Income	10.50	7.16	10.92
Total Income	506.57	745.39	874.64
Expenditure			
a) RMC	160.20	181.288	227.39
b) Purchase of project business	201.05	137.76	114.69
c) Purchase of EPC	26.34	274.34	332.02
d) Operating and Other Expenses	57.63	73.01	100.18
Loss on Sale of Fixed Asset	0.00	0.03	0.04
Total	445.23	666.43	774.32
EBIDTA	61.34	78.96	100.32
Depreciation & Amortisation	3.29	5.65	8.05
EBIT	58.05	73.31	92.27
Interest	2.61	4.23	6.69
Other Income	0	0	0
РВТ	55.45	69.08	85.59
Тах	18.70	25.57	28.931
PAT	36.75	43.51	56.66
Add/Less: Extraordinary Items	0.28	0	0
Adjusted PAT	37.03	43.51	56.66
Equity Share Capital (FV-Rs.10)	6.34	6.34	24.37
EPS (Rs.)	58.37	68.59	23.25



outperform

Balance Sheet:

(Rs. Cr)

Particulars (Rs. Cr)	FY09	FY10	FY11
Sources of Funds			
Equity Share Capital	6.34	6.34	24.37
Reserves & Surplus	88.55	125.49	162.94
Loan Funds	28.72	68.22	85.57
Other Liabilities	3.98	11.40	7.17
Total	127.59	211.45	280.05
Application of Funds			
Fixed Assets	52.91	110.40	115.25
Investments	0.005	0.39	0.005
Current Assets, Loans & Advances	309.29	481.68	554.01
Less: Current Liabilities & Provisions	234.62	381.02	389.22
Total	127.59	211.45	280.05



outperform

Financial Ratios:

Ratios:			
Particulars	FY 09	FY 10	FY 11
ROCE%	46.97%	36.65%	33.81%
ROE %	38.73%	33.01%	30.25%
Interest Coverage Ratio	22.27	17.35	13.80
Debt/Equity	0.30	0.52	0.46
Operating Margin %	12.36%	10.70%	11.62%
Net Profit Margin %	7.41%	5.89%	6.56%
Book Value per share	149.67	207.93	76.86
Current Ratio	1.32	1.26	1.42
Asset Turnover Ratio x	0.25	0.28	0.32





outperform

Comparison of Accounting Ratios with Industry Peers:

Sr. No	Name of the company	Face Value	EPS (Rs.)	P/ E Ratio	RONW (%)	Book value per share (Rs.)
1	TD Power Systems Limited	10	25.09	[•]	30.25	76.86
2	BHEL	10	123.66	15.44	30.03	411.73
3	Alstom Projects	10	25.25	22.19	28.82	87.62

Outlook:

Considering the P/E valuation on the upper end of the price band of 261, the stock is priced at pre-issue P/E of 11.23x on its FY11 EPS of Rs.23.25.

Revenues has grown at a 19% CAGR (FY2007 – 2011) to Rs. 864 Cr and PAT at 37% CAGR to Rs. 57 Cr .

The company has a well diversified portfolio of products in the power equipment manufacturing business. The company also has EPC segment as the emerging business segment. However, the scale of operations of the company is quite small compared to its peers (BHEL And Alsthom) and is dependent upon collaboration partners for technology. The issue seems to be priced fairly and investors with a long term horizon may subscribe the issue.



outperform

Disclaimer:

This document is not for public distribution and has been furnished to you solely for your information and must not be reproduced or redistributed to any other person. Persons into whose possession this document may come are required to observe these restrictions. This material is for the personal information of the authorized recipient, and we are not soliciting any action based upon it. This report is not to be construed as an offer to sell or the solicitation of an offer to buy any security in any jurisdiction where such an offer or solicitation would be illegal. It is for the general information of clients and Associates of arm research. It does not constitute a personal recommendation or take into account the particular investment objectives, financial situations, or needs of individual clients. We have reviewed the report, and in so far as it includes current or historical information, it is believed to be reliable though its accuracy or completeness cannot be guaranteed. Neither arm research, nor any person connected with it, accepts any liability arising from the use of this document. The recipients of this material should rely on their own investigations and take their own professional advice. Price and value of the investments referred to in this material may go up or down. Past performance is not a guide for future performance. Certain transactions -including those involving futures, options and other derivatives as well as non-investment grade securities - involve substantial risk and are not suitable for all investors. Reports based on technical analysis centers on studying charts of a stock's price movement and trading volume, as opposed to focusing on a company's fundamentals and as such, may not match with a report on a company's fundamentals. Opinions expressed are our current opinions as of the date appearing on this material only. While we endeavor to update on a reasonable basis the information discussed in this material, there may be regulatory, compliance, or other reasons that prevent us from doing so. Prospective investors and others are cautioned that any forward-looking statements are not predictions and may be subject to change without notice. Our proprietary trading and investment businesses may make investment decisions that are inconsistent with the recommendations expressed herein. We and our affiliates, officers, directors, and employees may: (a) from time to time, have long or short positions in, and buy or sell the securities thereof, of company (ies) mentioned herein or (b) be engaged in any other transaction involving such securities and earn brokerage or other compensation or act as a market maker in the financial instruments of the company (ies) discussed herein or act as advisor or lender / borrower to such company (ies) or have other potential conflict of interest with respect to any recommendation and related information and opinions. The analyst for this report certifies that all of the views expressed in this report accurately reflect his or her personal views about the subject company or companies and its or their securities, and no part of his or her compensation was, is or will be, directly or indirectly related to specific recommendations or views expressed in this report. No part of this material may be duplicated in any form and/or redistributed without arm research's prior written consent.